

BHARATI VIDYAPEETH

(DEEMED TO BE UNIVERSITY), PUNE (INDIA)

A+ Accreditation (CGPA 3.53 Third Cycle) by NAAC in 2017 Category-I Deemed to be University by UGC Ranked consistently amongst the top 100 Universities by NIRF

CURRICULUM MANUAL

(2019-20)



Bharati Vidyapeeth:

Bharati Vidyapeeth, the parent body of Bharati Vidyapeeth (Deemed to be University), Pune was established in 1964, by distinguished educationist Dr. Patangraoji Kadam, with a mission of promoting "Social Transformation Through Dynamic Education'. The institution aims to provide enhanced learning opportunities and bring about intellectual awakening of people through the spread of education that would have a positive impact on the world. Since its establishment, it has maintained the highest standards and has proliferated inventive practices in the education sector.

Bharati Vidyapeeth (Deemed to be University):

Bharati Vidyapeeth (Deemed to be University) is one of the largest multi- faculty, multicampus Deemed to be Universities in the country which has created a very laudable track record of academic achievements since its inception.

In 1996, 12 institutions of Bharati Vidyapeeth were accorded Deemed To Be University status in 1996 for academic excellence by the University Grants Commission (*vide its notification no. F.9-15/95-U.3 on 26th April 1996 under section 3 of UGC Act 1956*). Presently, the university is having 29 constituent colleges, along with schools, off campus departments and centers under 12 different disciplines including Modern Medicine, Dentistry, Ayurved, Homoeopathy, Nursing, Arts, Science, Commerce, Engineering, Pharmacy, Management, Social Sciences, Law, Environment Science, Architecture, Hotel Management Tourism and Catering Technology, Physical Education, Computer Science, Library Science and Information Technology etc. spanning over campuses in Pune, Navi Mumbai, Kolhapur, Solapur, Sangli, Karad and New Delhi, thus catering to the students from rural as well as urban and metro cities.

The University was accredited by the National Assessment and Accreditation Council (NAAC) with the prestigious 'A' grade in 2004 and reaccredited with 'A' grade in 2011 (second cycle). Under third cycle of assessment, the university is accredited with 'A+' grade by the NAAC in 2017. The University has been graded as Category-I Deemed to be University by UGC under its Graded autonomy regulations. The University is a Member of Association of Indian Universities and also a Member of Association of Commonwealth Universities. It has been consecutively ranked within the Top 1 00 universities in India by National Institutional Ranking Framework (NIRF), Ministry of Human Resource Development, Government of India since the beginning of NIRF.

in the country having three self-financing research institutes as its constituent units viz. (i) Interactive Research School for Health Affairs (IRSHA), (ii) Research and Development Centre in Pharmaceutical Sciences & Applied Chemistry, Pune. and (iii) Yashwantrao Chavan Institute of Social Sciences Studies & Research, Pune, which are involved in advanced research in Bio Medical Sciences, Pharmaceutical Sciences and Social Sciences. The university boasts of world-class infrastructure and facilities, significant achievements in research, several innovative academic programs, best teaching-learning processes and national, as well as, international collaborations. Over the years, the Bharati Vidyapeeth (Deemed to be University) BVDU, has attained academic excellence and offers programmes in innovative and emerging areas, through its constituent colleges, schools and departments including three research institutes dedicated exclusively to research.

Curriculum Manual

This curriculum manual outlines the parameters to be considered for the design of curriculum as per the Outcome Based Education as per the UGC Quality Mandate.



Bharati Vidyapeeth (Deemed to be University), Pune

CURRICULUM MANUAL

CONTENTS

CONTENTS	2
Introduction	4
OBE Implementation	6
Vision and Mission statements	7
Vision:	7
Characteristics of Vision statement	7
Mission	7
Institute Vision & Mission	8
Program Educational Objectives (PEOs):	9
Mapping Mission statements with Program Educational Objectives	10
GA, PO & PSO Statements	11
Graduate Attributes (GAs):	11
Program Outcomes (POs)	11
Program Outcomes (POs) defined by NBA	11
Program Specific Outcomes (PSOs)	12
Course Outcomes (COs)	12
Writing/ Framing COs	12
Rules to Develop COs	13
Action Verbs for Course Outcomes: Blooms Revised Taxonomy	13
Lower Order Thinking Skills	15
Higher-order thinking skills	15
Process to maintain Quality of the Course Outcomes	16
Observations:	16
Example of Course Outcomes:	17
Relation between POs and COs: CO-PO Mapping	17
CO-PO Mapping Guidelines	17
Sample of CO-PO Mapping	18

BHARATI VIDYAPEETH (DEEMED TO BE UNIVERSITY), PUNE

Level of attainment	19
Targets can be set for each CO of a course separately	 19
Procedure for computation of CO attainment	19
Direct Attainment	19
Indirect Attainment	19
Direct Assessment tools	20
Measurement CO attainment	20
Attainment of Program Outcomes and Program Specific Outcomes	24
Direct Assessment	24
Sample PO Attainment Computation	25
PO Attainment :Direct	26
Strategies for Slow, Average and Advanced Learners	28
For Slow learners	28
For Medium Learners	28
For Advanced Learners	28
Step-by-Step Process for CO & PO Attainments	29
ANNEXURE I (Sample: Curriculum- PO Mapping Matrix)	
ANNEXURE II (Sample: Course Register)	

Introduction:

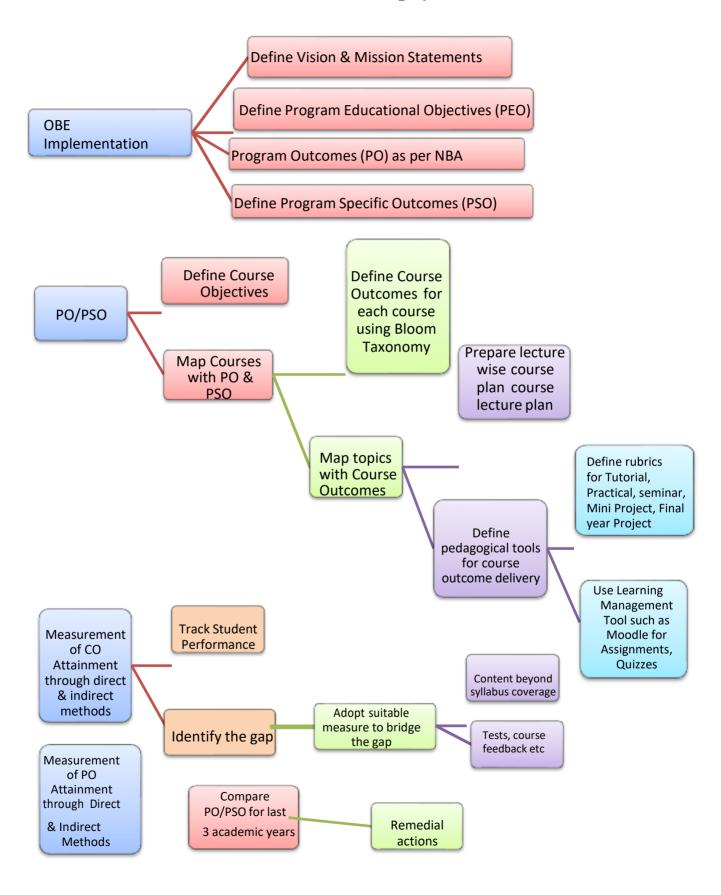
The National Assessment and Accreditation Council (NAAC) and other autonomous accreditation agencies of Government of India are promoting global quality standards for higher education in India. These accreditation agencies mandate establishing a culture of outcome-based education (OBE) in institutions.

Every educational activity conducted in OBE should assist the learner in achieving the objectives. Depending on the desired results, the faculty may modify their roles as instructors, trainers, facilitators, and/or mentors.

The OBE approach to education is a lifelong process of learning where the curriculum, methods of instruction, and tools for evaluation are all continuously updated. There are four steps to the OBE learning process:

- A. **Plan (Syllabus Writing/Review):** The course learning outcomes are in line with PEO and student outcomes. The course syllabus includes tactics (a learning plan) for achieving the outcomes as well as methods (assessment) for determining the outcomes.
- B. **Implement** (Course Delivery): Carry out the learning plan and the tactics designed to produce the outcomes.
- C. **Measure / Assess (Assessment):** Implement the strategies planned for measuring the learning outcomes and objectives. Gather this information and then analyze it to get the answers. (Evaluation Phase). Feedback is gathered during this stage.
- D. **React/Better (Continuous Quality Improvement)** Find out what has to be modified in order to improve. These changes are the basis of new or revised outcomes and objectives for the next cycle of the process. This process can be looked at on a program or course level.

The OBE Philosophy



OBE Implementation

Outcome-Based Education (OBE) is a student-centric learning model that helps teachers to plan the course delivery and assessment. It is implemented as per the following steps:

- Define Vision statements, Mission statements
- Define Program Educational Objectives
- GA, PO & PSO Statements
- Define Course Objectives
- Map courses with Program outcomes at suitable levels of Bloom's Taxonomy
- Define Course Outcomes with Bloom's Taxonomy for each course
- Map topics with Course outcomes
- Prepare lecture-wise Course Lesson Plan
- Define pedagogical tools for course outcomes delivery
- Define rubrics for Tutorial, Practical, seminar, Mini Project, Final year Project
- Use Learning Management Tool such as Moodle for Assignments, Quizzes, Content beyond syllabus coverage, tests, course feedback etc.
- Measure the attainment of each CO through Direct/Indirect assessments
- Track students' performance
- Identify Gaps in the Curriculum and adopt suitable measures to bridge the Gap
- Compare PO/PSO for last 3 academic years and propose remedial actions
- Assess the attainment of Program Educational Objectives

Vision and Mission statements

Establishing the vision and mission statement of any institute should be the first and foremost step when implementing OBE.

Vision:

- » A vision statement states the current and future objectives of a University.
- » A vision statement serves as a roadmap to direct the University in making decisions that are consistent with its guiding principles and stated set of objectives.
- » The claim paints a clear image of an aspirational, ideal future condition for an institution.
- » Its goal is to serve as an inspiration and a planning and decision-making guide.

Characteristics of Vision statement



Mission

The mission statement should define the broad purposes the university/institute/centre /department/programme is aiming to achieve, describe the community the university/institute/centre /department/programme is designed to serve, and state the valuesand guiding principles which define its standards. Formation of the Vision, Mission and PEO is an iterative process which involves all the stakeholders of the Program.

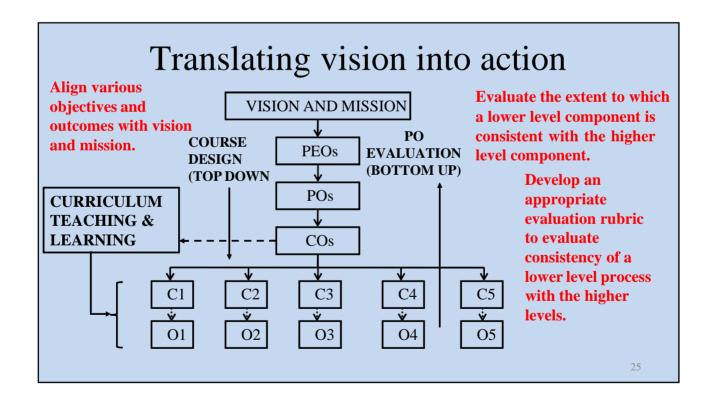
Characteristics of vision and mission

Vision (WHAT)

- A futuristic (a dream) state
- A guiding principle
- A clear statement of what the future state encompasses
- Identification of stakeholders
- Dynamic (May hold for five to ten years)

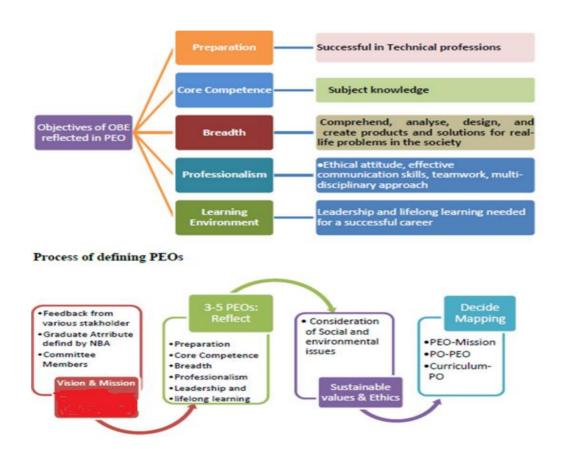
Mission (HOW)

- Present effort and actions
- A clear definition of terms
- Compatibility of actions with vision
- A clear statement of how the actions will achieve the vision
- Should reflect the zeal



Program Educational Objectives (PEOs):

- » PEOs are broad statements that describe the career and professional accomplishments that the program is preparing graduates to achieve.
- » Knowledge, Skill and Attitude are the three behavioural elements based on which PEOs are constructed.
- » PEOs are broad marketing statements.
- » PEOs describe the career and professional accomplishments that the program is preparing graduates to accomplish after 3 to 5 years of graduation.
- » PEOs are promises made by the institute to the stakeholder (Employers, students etc.)
- » PEOs should be measurable, appropriate, realistic, and achievable.



The draft copy of the PEOs of the Department is revised based on the inputs from stakeholders and consistency with the vision and mission of the Department is check each time.

Examples of PEOs:

- **PEO1:** Graduates will have successful careers in core and allied fields of Electrical Engineering
- **PEO2:** Graduates will have technical and analytical abilities and skills suitable to cater to industrial and societal needs
- **PEO3:** Graduates will follow professional ethics and display an attitude of continuous learning

Mapping Mission statements with Program Educational Objectives

- » The program educational objectives (PEOs) should fall in line with the Mission statements. The BoS of the programme is to establish consistency of the PEOs with the Mission of the department.
- » There are distinct elements of the mission statements such as academic development, industrial & social needs, human potential development etc.
- » These key elements capture some key aspects of the PEO statements. On the basis of this, the correlation is established between PEOs and such distinct elements of mission statements, the correlation is quantized the correlation levels need to be entered as 1 or 2 or 3.
- » "1" means that the correlation is low or slight, "2" means that the correlation is moderate or medium and "3" means that the correlation is substantial or is very high.
- » To ensure the proper mapping of Mission and PEO, the following Table is required to be prepared by taking inputs from the various stakeholders.

Mission Statements	M1:	M2:	M3: Effective	M4:
	Impart state-of- the-art	F F	interactions	Impart soft skills,
	technical education at	with latest	among industries,	managerial skills and
	UG, PG and PhD	technological	academia and	professional ethics for
	levels through good	developments	other stake	overall development
	academic support	in the domain	holders	of students and society
	facilities	(R&D	(Industrial &	in an ethical manner
	(Academic	Activities)	Societal Needs)	(Human Potential
	Development)			Development)
PEO 1: Successful technical and	3	2	3	2
professional careers (Preparation)	3		3	2
PEO 2: Continue to learn and adapt in a				
world of constantly evolving technology	2	3	2	2
(Life-long Learning)				
PEO 3 Able to apply, analyze, design				
and create products and solutions for real	2	2	2	2
life Electrical Engineering problems	3	2	3	2
(Core competence)				
PEO 4 Manage projects catering to current				
societal and industrial needs in an ethical				
manner working as members/leaders of	2	3	3	3
multidisciplinary teams (Teamwork,				
Intrepreneurial skills)				

An illustrative template of the evaluation rubric

(for consistency of PEOs with missions)

PEO		Mission									
Statement	M1	M2	М3	M4	M5						
PEO1											
PEO2	CONSISTE	NCY EVAI	LUATION S	SCORES							
PEO3	COMPINE										

Consistency evaluation scale

- --: nil/small/insignificant/irrelevant; 1: low relevance, small significance;
- 2: moderate/medium significance; 3: high/strong significance

GA, PO & PSO Statements

Graduate Attributes (GAs):

- » The GAs are exemplars of the qualities and attributes expected of a graduate from an accredited programme.
- » Graduates Attributes (GAs) are the components indicative of the graduate's potential to acquire competence to practice at the appropriate level

What are graduate attributes?

'Graduate attributes are statements that a university believes detail the high-level skills, qualities, characteristics, and mindset that their graduates should develop through engaging in their course, learning, and wider experiences as a student.

At a wider level, graduate attributes are qualities that shape the contribution individuals can make to their profession, to society, and as agents of social good for the future'.

Graduate attributes | Arden Univers

Programme Outcomes (POs)

POs are outcomes the students should have achieved by graduation time.

Program Outcomes (POs): (example)

- » Program outcomes are statements that describe what students are expected to know and be able to do upon graduating from the program.
- » These relate to the skills, knowledge, analytical ability, attitude, and behavior that students acquire through the program at the end of 4 years.
- » The POs essentially indicate what the students can do from the knowledge acquired by them during the program.
- » As such, POs define the professional profile of an engineering graduate.

Program Outcomes (POs): (example)

- **PO1. Engineering Knowledge**: Apply the knowledge of mathematics, science, engineering fundamentals, and an engineering specialization to the solution of complex engineering problems.
- **PO2. Problem Analysis**: Identify, formulate, research literature, and analyze complex engineering problems reaching substantiated conclusions using first principles of mathematics, natural sciences, and engineering sciences.
- **PO3. Design/Development of Solutions**: Design solutions for complex engineering problems and design system components or processes that meet the specified needs with appropriate consideration for the public health and safety, and the cultural, societal, and environmental considerations.
- **PO4.** Conduct Investigations of Complex Problems: Use research-based knowledge and research methods including design of experiments, analysis and interpretation of data, and synthesis of the information to provide valid conclusions.
- **PO5. Modern Tool Usage**: Create, select, and apply appropriate techniques, resources, and modern engineering and IT tools including prediction and modelling to complex engineering activities with an understanding of the limitations.
- **PO6.** The Engineer and Society: Apply reasoning informed by the contextual knowledge to assess societal, health, safety, legal and cultural issues and the consequent responsibilities relevant to the professional engineering practice.
- **PO7. Environment and Sustainability**: Understand the impact of the professional engineering solutions in societal and environmental contexts, and demonstrate the knowledge of, and need for sustainable development.
- **PO8. Ethics**: Apply ethical principles and commit to professional ethics and responsibilities and norms of the engineering practice.

Program Specific Outcomes (PSOs)

- » Program Specific Outcomes are statements that describe what the graduates of a specific engineering program should be able to do.
- » PSOs characterize the specificity of the core courses of a program.
- » The POs are important as a guideline when developing or revising the course outcomes.
- » PSOs are defined based on the Centre of Excellence of the Department.
- » Generally, 2 to 4 Program Specific Outcomes (PSOs) that the graduates of the program will attain should be defined for each department.

Course Outcomes (COs):

- » It is a detailed description of what a student must be able to do at the end of a course.
- » COs are the statements of Knowledge/ Skills/ Attitude that students are expected to know, understand and perform, as a result of learning experiences.
- » Course Outcome remains the base of the hierarchy of outcomes and is the tools that can be used to measure student performance in each course.
- » The course outcomes need to be concise descriptions of what learning is expected to take place by course completion.
- » It should be narrower and measurable statements
- » Well-written COs facilitate the faculty in measuring the achievement of the CO at the end of the semester. It also helps the faculty in designing suitable delivery and assessment methods to achieve the designed COs.
- » New COs are developed when a new course is offered.

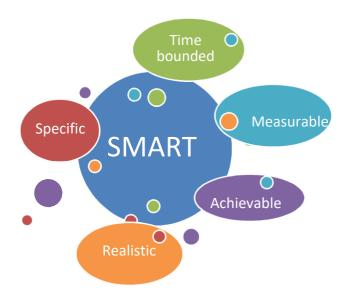
Writing/ Framing COs

Well-written CO facilitates the faculty in measuring the achievement of the CO at the end of the semester.

- » The CO statements are defined by considering the course content covered in each module of a course.
- » Focus on the learning that results from the course rather than describing activities or lessons that are in the course.
- » Create statements that have a student focus rather than an instructor centric approach.
- » For every course there may be 5 or 6 Course Outcomes.
- » The keywords used to define CO are based on Bloom's Taxonomy.
- » It also helps the faculty in designing suitable delivery and assessment methods to achieve the designed Course Outcomes.

Rules to Develop COs

The rules to develop COs are **SMART**.



- **» Specific:** Students can state what they should be able to achieve from reading theoutcomes.
- **» Measurable**: Students can be able to recognize when they have achieved the outcomes.
- **» Achievable**: It is genuinely possible to complete the outcomes in the time and with theresources available.
- » Realistic: Outcomes are appropriate for the student.
- **» Time bounded**: Outcomes have a time limit for completion

An illustrative template of evaluation rubric (for consistency of COs with POs)

CO	PO Statement										
Statement	PO1	PO2	PO3	PO4	PO5						
CO1											
CO2		CONSISTE	NCY EVALU	JATION SC	ORES						
CO3		CONSISTS									

Consistency evaluation scale — 1: Low; 2: Moderate; 3: High

An illustrative template of evaluation rubric

(for the extent to which different components of evaluation contribute to the COs)

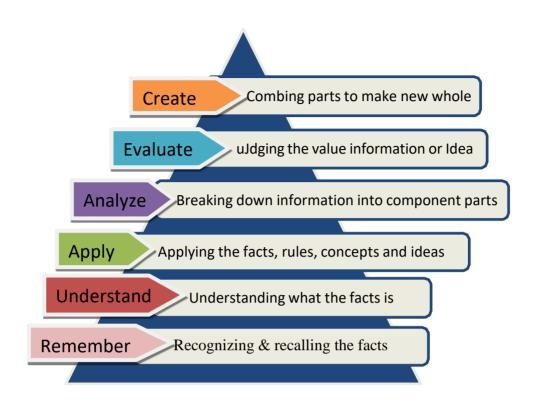
Student	CO Statement										
Evaluation	CO1	CO2	CO3	CO4	CO5						
QUIZ					V						
PROJECT		THE EXTE	NT OF CON	TRIBUTIO	Ì						
EXAM											

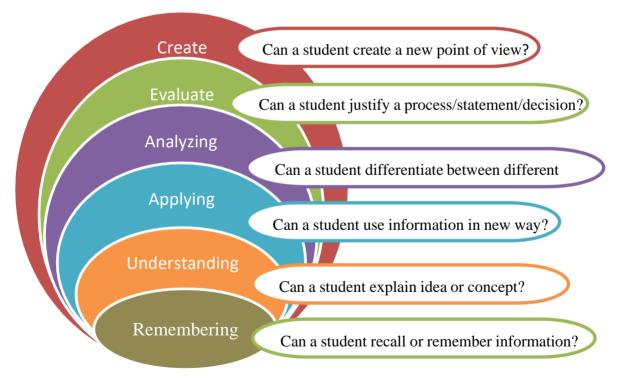
Contribution evaluation scale — 1: Low; 2: Moderate; 3: High

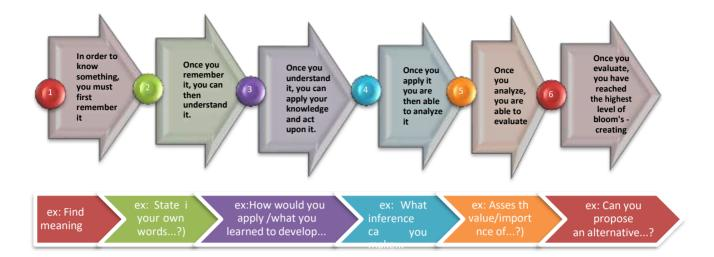
9	CO Statement		PC) Stateme	ent				
		PO1	PO2	PO3	PO4	PO5			
	CO1								
	CO2								
	CO3								
í	Student	CO Statement							
Evaluation		CO1	CO2	CO3	CO4	CO5			
	QUIZ								
	PROJECT								
	EXAM								
ľ	Session/		CO Statement						
	Lecture	CO1	CO2	CO3	CO4	CO5			
	S1								
	S2								
	S3								

Action Verbs for Course Outcomes: Blooms Revised Taxonomy

There are six levels of cognitive learning according to the revised version of Bloom's Taxonomy. Each level is conceptually different. The six levels are remembering, understanding, applying, analyzing, evaluating, and creating. Bloom's Taxonomy is frequently used in writing the course outcomes as it provides a readymade structure and list of action verbs. All levels of Bloom's taxonomy of thinking skills can be incorporated into expected learning outcome statements. Recently, Anderson and Krathwohl (2001) adapted Bloom's model to include language that is oriented towards the language used in expected learning outcome statements. A summary of Anderson and Krathwohl's revised version of Bloom's taxonomy of critical thinking is provided in Figure below:





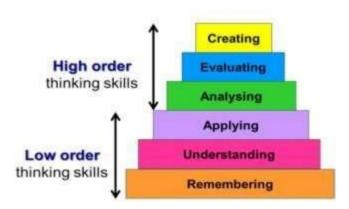


Lower Order Thinking Skills

Based on Bloom's taxonomy of critical thinking, Lower Order Thinking Skills have three levels. They are Remembering, Understanding and Applying.

Higher-order thinking skills

The higher-order thinking skills include Analyzing, Evaluating, and Creating. It consist of complex thinking that achieves more than the basic recall of facts. Higher-order thinking skills enable students to retain information learned, and apply problem-solving solutions to real world problems.



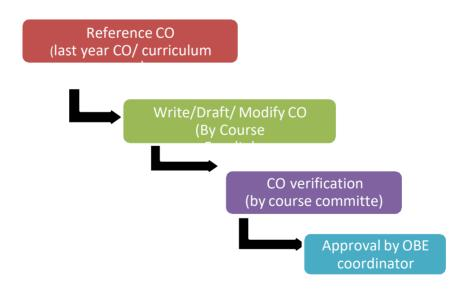
The sample list of action words that can be used when creating the expected student learning outcomes related to critical thinking skills in a course

Lower	Order of Thinki	ng (LOT)	Higher Order of Thinking (HOT)					
Remember	Understand Apply A		Analyze	Evaluate	Create			
Define	Explain	Solve	Analyse	Reframe	Design			
Describe	Describe Apply (Compare	Criticize	Create			
List	Interpret	Illustrate	Classify	Judge	Plan			
State	Summarize	Calculate	Distinguish	Recommend	Formulate			
Match	Compare	Sketch	Explain	Grade	Invent			
Tabulate	Discuss	Prepare	Differentiate	Measure	Develop			

Record	Estimate	Chart	Appraise	Test	Organize
Label	Express	Choose	Conclude	Evaluate	Produce
Choose	Illustrate	Make use of	Discover	Choose	Compile

Process to maintain Quality of the Course Outcomes

- » After the course (subject) allotment from the department, identify the expected learning outcomes from the course i.e. what knowledge or skills from this course will students will acquire to perform well in the future. Make a list of learning outcomes first.
- » Look over the list and check the most important learning outcomes.
- » Identify 4 to 6 most important learning outcomes from the course using the action verbs of learning levels.
- » It should be related to the skills, knowledge, and behaviour that students will acquire through the course.
- » Check how clear and how important are the statements of outcomes for the students?
- » Check each of the most important outcomes identified against the list of program outcomes
- **»** How many are on the list of key competencies of program outcomes?
- » Existing COs are revised upon feedback from stakeholders or during the cycle of Curriculum Review.



Observations:

- » For the theory courses, while writing the COs, restrict between Blooms Level 1 to Level 4.
- » For the laboratory courses, while composing COs, restrict between Blooms Level 1 to Level 5.
- » For mini-project and major projects, extend up to Blooms Level 6 while composing COs

Example of Course Outcomes:

Relation between POs and COs: CO-PO Mapping

Before developing the relationship between the CO and PO, it is necessary to understand the action verbs used in the PO statements. The table shows the PO with action verbs and corresponding Bloom levels.

PO	Action verbs (keyword) in PO	Blooms Level for PO
PO1	Apply	L3
	Identify	L2
PO2	Formulate	L6
	Review	L2
PO3	Design	L6
103	Develop	L3, L6
	Analyze	L4
PO4	Interpret	L2, L3
	Design	L6
	Create	L6
PO5	Select	L1, L2, L6
	Apply	L3
PO6-PO12	-	-

- » The Course Outcomes should be mapped with at least one of the PO i.e. all POs can be adequately addressed through the selection of core courses and their COs
- » When designing the COs, faculty handling the course should map their COs to the appropriate PO in order to ensure that all POs are delivered throughout the period of study.
- » Write the COs for a course and see to what extent each of those CO's correlate with the POs.

Process of CO-PO mapping

CO-PO Mapping Guidelines

Most of the time, the appropriate keyword of PO and CO is sufficient for mapping. The various mapping levels for the COs and POs mapping is assigned on a four-point scale: '-' is No Correlation, '1' is Slight Correlation (Low level), '2' is Moderate Correlation (Medium level) and '3' is Substantial Correlation (High level). In order to complete the CO-PO articulation matrix, the first step is to identify the keywords of POs/PSOs to each CO and then make a corresponding mapping table assigning correlation levels at the corresponding cell. These correlation level to CO-PO matrix can be assigned as given in Table below:

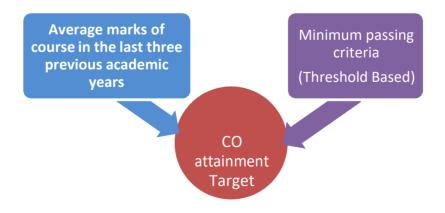
Action verb/ Keywords Used in Writing COs	Mapping Level
Keywords/action verb of the Course Outcome is not related to the	'_'
action verb of Program Outcomes	
Part of PO is reflected through keywords/action verbs of CO	'1' (Low)
Major part of PO is reflected through keywords/action verbs and	'2' (Medium)
moderate level performance is expected from student to achieve CO	
Exact action verb of PO and critical performance expected from	'3' (High)
student to achieve CO	

Sample of CO-PO Mapping

minp.	ic of CO-1 O Mapping														
СО	Statement	PO1. Engineering Knowledge	PO2. Problem Analysis	PO3. Design / development of solutions	PO4. Conduct Investigațions of Complex	PO5. Modern Tool Usage	PO6. The Engineer and Society	PO7. Environment and Sustainability	PO8. Ethics	PO9. Individual and Team Work	PO10. Communication	PO11. Project Management and Finance	PO12. Life-long learning	PS01	PS02
CO1	Explain the construction and working principle of electrical and electronic measurement and measuring instruments.	3	2	2	2	-	-	-	1	1	1	2	-	2	-
CO2	Estimate errors in a measurement system	3	3	2	2	-	2	-	2	1	1	2	1	-	-
CO3	Describe the construction and working of AC and DC bridges and their applications	3	3	-	-	-	-	-	1	1	1	-	-	-	-
CO4	Select a suitable measuring instrument, signal Generator, frequency counter, CRO and digital IC tester for appropriate measurement		-	3	3	2	-	-	1	1	1	-	-	-	-
CO5	Select appropriate passive, active transducers and A/D & D/A converters for measurement of a physical quantity	3	3	-	3	2	-	-	1	1	1	1	1	-	2
CO6	Apply CT & PT for instrument range extension	3	2	3	3	2	-	-	1	2	1	1	-	-	-

Setting Target for CO Attainment

- » Target level for attainment of COs can be set initially based on average marks of that course in the last three previous academic years.
- » However, it can also be based on some threshold (minimum passing criteria or some other threshold level) i.e. 60 % or maximum marks allocated to CO etc.



Guideline for setting Threshold/Benchmark


S.No.	Average % result in last three	Target
1	< 40%	40%
2	Above 40% but less than 50%	50%
3	Above 50 %	60%
4	Above 70 %	70%

» Same target for all the COs of a course

» For example, the target for all the course outcomes can be >= 60% of the maximum marks allocated to CO.

Level of attainment

Here 3 levels of attainment are taken as 1-Low; 2-medium; 3- High. These 3 levels of attainment can be defined as:



» Targets can be set for each CO of a course separately.

	CO1	CO2	CO3	CO4	CO5
Threshold Target	60%	75%	65%	80%	70%

Procedure for computation of CO attainment

Course outcomes will be attained through direct and indirect methods.

• Direct Attainment:

The following criteria are considered in the direct attainment

- Conduction of Two Mid Semester Examination based on COs
- Class performance activities
- » Assignments
- » Tutorials
- » Skill based Mini Projects
- » Quizzes
- » Case studies related to COs
 - End Term Examinations

The proportional weightages of the above criteria are as per the institute academic regulations.

• Indirect Attainment:

» Feedback from student on the framed questionnaires

- » Course End Seminar
- » One-minute paper writing

Direct Assessment tools

- » The various internal assessment tools should be in alignment with the COs for different subjects. All the assessment are mapped to action verbs so that they help tomeasure the performance of students.
- » Question paper should be so set to assess all CO. The marks obtained in assessments against items for each CO will indicate the CO attainment.
- » Faculty can set targets for each CO of his/her course Attainment gaps can therefore be identified
- » Faculty can plan to reduce the attainment gaps or enhance attainment targets.

A common format of programmed excel sheet, prepared in the Institute, is initially being used for finding the attainment of COs. Each course faculty computes the attainment as per the appropriate assessment tools considered. Once the marks of each student in internal assessment tests and assignments and other internal evaluation metrics are entered, the CO attainment can be measured for each class.

Measurement CO attainment

The Course Outcome (CO) is measured through the performance of students in the various assessment tools for the particular course. The first step is to collect the marks obtained by the students in each assessment tool. Also mapping of CO to the question ask is done shown in the sample sheet given below.

Step-I: Data Collection

М	D SI	EM.	13	LARI	KS	MII	D SE	М-	2 M.	ARK	S				Q	UZ	MAI	RKS.									EN	SE	мм	ARK	8					
tuden	Q1	0,2	Q	Qi	Q5	Studen	t QI	Q2	Q3	Q4	Q5	Student	QI	Q2	Q3	Q4	Q5	Q6	Q7	QI	Q9	Qi	100	100	800	100	100	100	±ΙΝ	200	200	2(V)	300	300	MI	
1	4	4	3	3		1	2	3	3	2		1	1	1	1	1	0	1	1	1	1	1	7	7	3.	6		2	2	2	4		2	2.	2.	I
2	4	4	4	4		2	4	4	5	5		2	1	1	1	1	1	0	1	1	1	1	2	2	2	6			1	2	5		2	2		17
3	4	5	3	5		3	4	5	3	5		3	1	1	1	0	0	1	1	1	1	1	1	2	3.	6		2	2	3	3		2	1	2	1 4
4	5	5	1	4		4	3	4	2	3		4	0	1	1	1	1	1	1	1	1	1	2	2	3	6		1	2	1	0		2	2.	2	1
5	5	2	1	5		5	4	3	3	3		5	1	1	1	1	0	1	1	1	1	1	3	2	7	4		1	1	1	3		2	1	1	
6	5	5	2	-4		6	1	1	3	1		6	1	1	1	1	1	0	1	1	1	1		2	2	2		2	2	3	5		2	2.	1	1
7	2	5	3	4		7	3	3	5	4		7	1	1	1	1	1	1	1	0	1	1	7	7	1	5		7	X				2	2	1	1
8	4	5	2	4		- 8	4	1	2	3		8	0	1	1	1	1	1	0	1	1	1	2	2	3	2			1		1		2	1	2	
9	Ost	1.5	4			9	A	Mid	1	4		9	1	1	0	0	05	1	1	1	1	1	1	9	0				14	9			13	co	10	11
MARKET AND DESCRIPTION OF THE PERSON NAMED IN	01	-	QI	went to	Q5	COs	OI	-	_	-	line.	00.	Pik	244	THE R			1000	VV.	WW.	www	level.	(0)	140	III IVV	E EVO	400	41.0	200	NO.	WOOD IT		and an	-	_	S all
COs	Do. 546		543	2014	- GD	The residence of the last	QI	N/A	43	Q4	do	CO	Q1		Q3	04	Ų2	Qu	Q)	Q8	Qx	Δī	The Part of	-	-	3(4)	27.1	Blet	446	204	144 3	MP.	(et li	a Lak	No.	100
COL	V 1					COI						CO1	451	#1	-								COL	40	10		97.1				-	-	-	+		-
CO2				of		CO2						CO2			vf.								C01													п
CO3						CO3	V1	vĖ				CO3		Y		٧f							007										47	41	1	V1
CO4						CO4			v1	γſ		CO4					st.			wt.			600						ø1.	4).	11:					
CO5	1	ψĒ				CO5					T	CO5		T .				vf.			vt.		001			41					4	1				П
CO6		3	vt.	Г		CO6						CO6							٧ŧ			ψŧ	008		Г	Г					4	1	T			
the	5	5	5	5		the	5	5	5	5	0	Aller time explories each Q	1	1	1	1	1	1	1	1	1	1		4	9	î	ï	5	1	î	1	i	,	û	1	Ŷ

Step-II: Computation of % CO attainment

After mapping the questions to the course outcomes, it is required to set the reference or the bench mark for each CO. for example, if it is set to 60%, then all those students will be considered for computation of %CO attainment who has scored greater than or equal to the 60% of maximum marks allocated to that CO.

Once the benchmark/threshold is set, then % attainment is computed by counting the number of students who have reached the benchmark. The formula used for computation of CO attainment by any assessment tool used is:

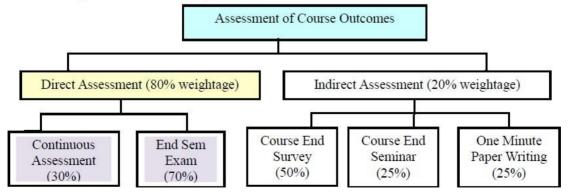
% CO Attainment =
$$\frac{\text{Number of students scored marks eqal \& above threshold}}{\text{Total number of students appeared in the assessment}} \times 100$$

		tid Se	m - 1				- 3	Mid	Sem -	10				Q	ele				rin.	Assign	nmest	N.			1	nd Sea	a Exam	70	
								278400	-					- 4	100	-					SALLIAN DE						OF STREET		-
00-1	00-2	60-3	004	00-5	604	00-1	00-2	00-8	CO-4	CO-3	00-6	00-1	00-2	60-9	004	60.5	CO-6	00:1	00-2	DD-8	004	003	004	00·1	(0-2	cos	CO-4	000	03
.9	5	0	0	5	- 6	.0	0	30	30	0	0	2	1	1	2.2	2	2	10	10	38	30	3.0	10	10	4.	(14)	20	30	.7
3	1		(8)	3	3		.11	6		ů.		1.1	4.6	9.8	12	1.2	1.2				0	0		388	24	8.8.	2.4	12	43
4	1	0	0.	4	1	0	0	3	-3	0	0	2	1	1.	3.	2	2		3	P	-			15	1	12	18	16	4
4	4	0	0	4	- 4	D	0		3	U	0	2	1	1	2	1	2	2	2	9	3	9	2	14	1	10		12	3
4.	5	0	0	3	3		0			0	0	-2	1	0	1	2	2		2	9	9		3	14	3	30	2	18	2
3.	4.	0	0	3	3		0	5	5	0	0	1	1	1	2	2	2	*		*	9			23.	1.	.23	14	17	4
3	5	a	0	2	1	0	Ė	¥:-	- 6	0	6	2	1	1	1	2	2	3	9	3	- 9	3	201	12	4	11	12	34	- 3
3	+	0	0	3	- 2	10	-88	1.	- 18	10	6	2	1	1	2	1	2	2	3	2	9.	3	3		2	11	13	18	3
3	4	0	a	3	3	0	Ü.	- 8	. 3	0	0	2	1	1	1.	2	2	2	20		9	9.	-3	13	1	11	38	10	0
4	4	0	0.	3	-2	0	-6	-6		0	0	1	1	1	1	2.	.40	9	2	9	9		7	12	4	. 9	5.	1	1
4	4	0	ti.	5	4	D	0	10	19	00)	all	PP)	0 /	0.0	2	2	2	3	3	3	3	2.0	3	2	1	185	.0:	2	0
				No. To	100	-	-			-	CONTRACT.		-50			-	-	d by the		100	100			-	-	114-1	-		-
0.96	0.92	0.00	0.00	0.96	0.80	0.00	0,00	0.80	0,00	0.00	0.00	0.60	0.60	0.80	0.36	0.52	0.60	6.93	0.92	0.92	5.50	6.92	0.92	5.00	0.66	0.80	0.00	0.00	
90%	10%	one	0%	98%	80%	374	0%	90%	80%	10%	(Th	10%	60%	107%	5675	52%	fox	SER	93%	12%	10%	52%	92%	10%	68%	SKITS.	90%	68%	1
-	1	(4)	- 11	1		2		1		11	0	2	2	2	-1	1	2			1	1	3	2	1	2		2	2	
neiniese)	Sometial	her	Proor	Sutterior Start	Surtaintie	Page	Descr	Sween	Santair Sal	Peor	Poor	Mader	Modern	Signature State	Satisfa	Settofs Obery	Mader	chaten	Sutterior 13pl	Success that	Succession	Section 1	Second	Summer	Manager	Suttate hear	Suettern bia/	Mage	-

Procedure for attainment of COs:

Course outcomes will be attained through direct and indirect methods.

- Direct Attainment: We will consider the following criteria in the direct attainment
 - · Two Internal tests will be conducted based on COs
 - Class performance activities consisting of assignments /tutorials/experiments/quiz/ any other activity related to COs will be conducted
 - · External exam marks will be considered.
- Indirect Attainment: In this method, we consider the feedbacks of students, parents, alumni
 and parents on the framed questionnaires.



Mapping Questions with Course Outcomes at appropriate levels of Bloom's Taxonomy and maps it with assessments

Questions are framed using Bloom's Taxonomy verbs (both during the class test and written assignments) from the remember, understand, apply, analyze, evaluate, and create levels of the taxonomy pyramid. The questions are framed in such a way that it should satisfy Bloom's Taxonomy, wherein each question is mapped to the appropriate course outcome of the respective course, which is evaluated based on the set attainment levels by the department.

Rubrics for activities such as Seminars, projects, internships, Lab assignments etc.

Although it is appropriate enough to measure the learning of the students based on the level of Bloom's Taxonomy, Rubrics are used to cater to the different levels of learners, should measure their capabilities, and should be mapped with the course outcomes.

Rubrics for Project

Scale Criteria of Assessment	Fair 1 pts	Good 2 pts	Excellent 3 pts	Outstanding 4 pts	Weig ht	РО	СО
Problem Statement	Unable to find specific details.	Objective and motivation of the project are not clear or described.	Some lack of clarity in objectives/purpose. The motivation for pursuing the project are somewhat clear, but no support provided.	 The project's objectives are clearly stated. The motivation for pursuing the project and its relevance are clearly stated. 	10 %	1, 2, 6, 7	1,2
Related work/ Literature Review	Little attempt is made to acknowledge the work of others. Most references that are included are inaccurate or unclear Insincerely following professional ethics like antiplagiarism, citing references, negative response to suggestions	Some related work described, but unclear as to how they relate to the project or the link to the project is questionable Follow professional ethics like antiplagiarism, not citing references, careless response to suggestions	With some minor exceptions, references are exact with author, journal, volume number, page number, and year. Follow professional ethics like antiplagiarism, citing references, partial response to suggestions.	 Prior work is acknowledged by referring to sources for theories, assumptions, quotations, and findings. References areexact with author, journal, volume number, page number, and year. Follow professional ethics like antiplagiarism, citing references, positive response to suggestions. 	10 %	1, 2, 8	2
Type and Relevance of Project	• Unable to identify the skills relevantto the objective of project.	Able to identify the skills relevant to the objectives of project but not able to apply properly.	• Able to apply the skills relevant to the objectives of project but needs improvement in application.	Able to apply skills in such a manner that it fulfills the objectives of project.	20 %	3, 4, 5	2,3
Project Management	 Time frame not properly specified. In-appropriate distribution of project work. 	 Time frame properly specified, but not being followed. Un-even distribution of 	• Time frame properly specified, but not being followed.	• Time frame properly specified and being followed.	10 %	9, 11	4

Report	Submission of report within a week. Poorly organized; No logical progression; Beginning and ending are vague.	project work and no synchronization. • Submitted report with few major errors on the day of presentation. • Some organization; Points jump around; Beginning and ending are unclear.	Distribution of project work uneven. Submitted report with minor errors on the day of presentation. Organized; Points are somewhat jumpy; Sense of beginning and ending.	 Appropriate distribution of project work. Submitted report in required format on the day of presentation. Good organization; Points are logically ordered; Sharp sense of beginning and end. 	30 %	10, 8	5
Presentatio n	Contents of presentations are not appropriate and not well delivered	Contents of presentations are not appropriate but well presented	Contents of presentations are appropriate but not well arranged	Contents of presentations are appropriate and well arranged	20 %	10	6
Overall Rating/ Comments							

Rubrics for Industrial Visit

Rubrics for Ind	ustriar visit				
Scale Criteria of Assessment	1pts: Slight (Low)	2pts: Moderate (Medium)	3pts: Substantial (High)	Weight	PO
Purpose of the Training	Does not clearly explain the intended outcome of the training or provides little information about the departments, processes, products of the industry that was being visited.	Provides a description of the intended outcome of the training but not clear about the departments, processes, products of the industry that was being visited.	Provides a detailed intended outcome of the training which includes information about the departments, processes, products of the industry that was being visited.	30 %	2
Recognize a variety of working and learning preferences; appreciate the value of diversity on a team	Minimal knowledge of work culture of Industry. Not able to identify technical and non- technical information.	Moderate knowledge of work culture of Industry. Able to read technical and non-technical information, but could not understand and interpret.	Extensive knowledge of work culture of Industry. Able to provide detailed and extensive explanation of the specifications and the limitations of the existing systems.	40 %	6, 7, 8, 9, 10, 11, 12
Report Writing	Produces a report but the report is not clear and not well- constructed.	Produces a report but needs some modification.	Produce clear, well- constructed, and well- supported written engineering documents.	30 %	10

Attainment of Program Outcomes and Program Specific Outcomes

Attainment of POs and PSOs is computed by using direct and indirect assessment methods. The direct PO and PSO assessment is through course outcomes attainment, whereas indirect assessment is based on the survey/ feedback obtained from stake holders.

Direct Assessment

Process for Direct Assessment:

- 1. CO-PO matrix is developed for each course.
- 2. The PO attainment for given CO attainment in a course is computed as follows:
 - a. The CO attainment data is multiplied by the mapping strength (1, 2 or 3).
 - b. Above step is repeated for all COs of the course for given PO.
 - c. The weighted COs attainment so obtained are added.
 - d. d. Weighted sum is then divided by the total mapping strength of that PO with all COs of the course.
- 3. Step a-d are repeated for each PO mapping with the course.
- 4. Step i-iii is repeated for all courses.
- 5. The average of PO attainment in individual Courses is the final direct PO/PSO attainment in the level of 1,2 &3.

Indirect Assessment Tools:

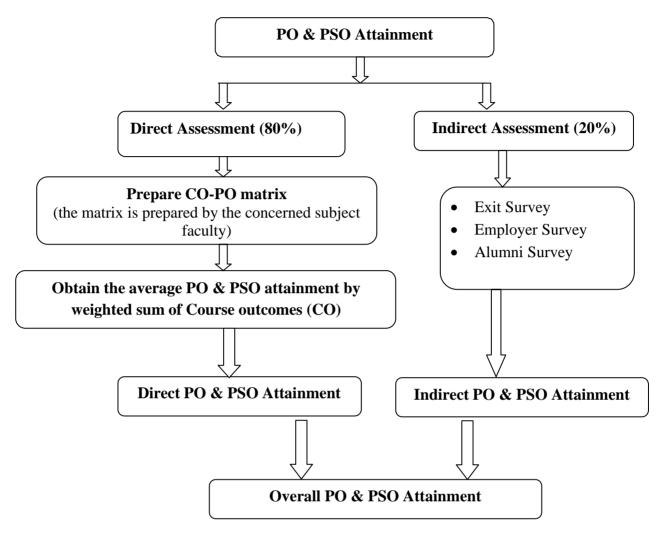
- 1. Feedback and survey questionnaire with score/level for each question is prepared for all the stake holders.
- 2. Graduate Exit Feedback is taken by the students.
- 3. Alumni, particularly who has graduated within the 3-4 years of current academic year, feedback is taken on POs & PSOs.
- 4. Industrial Feedback is taken from industry persons

Overall PO/PSO attainment:

Data thus obtained is consolidated and average value is computed. The average value obtained is the final indirect PO attainment. The Overall PO/PSO attainment is calculated using the rubric:

PO/PSO Attainment (Overall) = 0.8xDirect Attainment + 0.2x Indirect Attainment

The process adopted for PO & PSO attainment:



Sample PO Attainment Computation

Course outcome

COI	2.76
CO2	2.2
CO3	2,8
CO4	2.72
COS	2.16
CO6	2.2

CO-PO Mapping

POI	PO2	PO3	PO4	PO5	PO6	PO7	POS	PO9	P10	P11	P12	PSO1	PSO2
3	3	3					1	1	1	2		2	
3	3	32	2		2	2	2	1	1	2	1		- 23
3	3		1.0				1	1	1		2.00		. 50
3	-	3	3	2		20	1	1	1	-			
3	3		3	2		*3	1	1	3		17/		2
3		3	3	2			1	2	1	1	12.00	0.000	

Sample Calculation:

Attainment of PO1

$$=(3\times2.76+3\times2.2+3\times2.8+3\times2.72+3\times2.16+3\times2.2)/(3+3+3+3+3+3+3)$$

=2.47

Attainment of PO5

$$=(2\times2.72+2\times2.16+2\times2.2)/(2+2+2)$$

=2.36

PO Attainment: Direct

S. No	Course Name	PO1	PO2	PO3	PO4	PO5	PO6	PO7	PO8	PO9	PO10	PO11	PO1 2	PSO 1	PSO 2
1	BEEL301: Electrical Engineering Materials	2.17	2.17	2.19	2.20	2.17		2.13					2.25	2.17	
2	BEEL302: Measurement & Instrumentation	2.47	2.61	2.31	2.42	2.39	2.56		2.48	2.37	2.47	2.48	2.68	2.57	2.80
3	BEEL302: Measurement & Instrumentation (LAB)	2.79	2.79	2.79	2.79		2.79	2.79	2.79	2.79	2.79				2.79
4	BEEL303: Network Analysis	2.83	2.83	2.83	2.83	2.83	2.77	2.87	2.83	2.83	2.83		2.83	2.81	2.81
5	BEEL303: Network Analysis (LAB)	2.84	2.82	2.82	2.80		2.80	2.80	2.80	2.80	2.80				2.80

	P01	P02	P03	P04	P05	P06	PO7	PO8	P09	PO10	P011	P012	PSO 1	PSO 2
PO Attainment Direct	2.47	2.47	2.45	2.38	2.42	2.39	2.44	2.56	2.55	2.54	2.54	2.40	2.46	2.52
PO Attainment Indirect	2.45	2.27	2.36	2.36	2.25	2.29	2.24	2.13	2.08	2.00	2.03	2.00	2.17	2.29
PO Attainment	2.47	2.43	2.43	2.37	2.38	2.37	2.40	2.47	2.46	2.43	2.44	2.32	2.40	2.47

Strategies for Slow, Average and Advanced Learners

For Slow learners

- Remedial classes
- Specially designed assignment/ task
- Student study group for peer-to-peer learning
- Individual Mentoring (Tutor Guardian)

For Medium Learners

- Additional assignment/ task
- Encouraging for timely and effective completion of work
- Conduction of quiz, orals etc.
- Solving previous year University question papers and test papers
- Presentation on technical topics/ case studies/mini projects

For Advanced Learners

- Encouraging to present & publish papers in journals/conferences/competitions
- Guidance for GATE/competitive Examination
- Encouraging to participate in professional activities.
- Specially designed activities to improve the portfolio of students.
- Individual guidance for career building

Step-by-Step Processfor CO & PO Attainments

1. Write Course Outcomes (COs) for each course of the program

- o Write about 5-6 COs for each course using the action verbs of learning levels,
- o It should be narrower and measurable statements.
- CO statements should describe what the students are expected to know and able to do at the end of each course, which are related to the skills, knowledge and behavior that students will acquire through the course.
- o Departmental Course Committees to finalize COs (Not individual faculty members)

2. Mapping of CO's with PO's

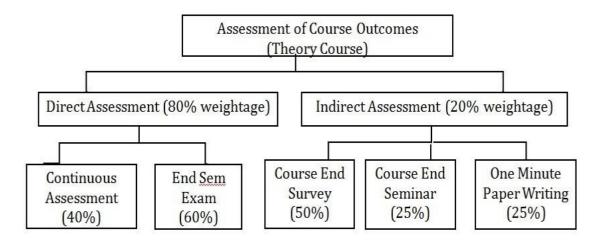
- o After CO statements are developed by the course in-charge, CO's should map with any possible PO's based on the relationship exist between them.
- o All PO's are not necessarily mapped with any one CO and it may be left blank.
- All the courses together must cover all the POs (and PSOs). For a course we map the COs to POs through the CO-PO matrix and to PSOs through the CO-PSO matrix.
- The CO-PO mapping has been done with correlation levels of 3, 2, 1 and '-'. The notation of 3, 2 and 1 denotes substantially (high), moderately (medium) and slightly (low). The meaning of '-' is no correlation between CO and PO.
- The Process for mapping the values for CO-PO Matrix is given in the Table below. It gives information about the action verbs used in the POs and the nature of POs, stating whether the POs are technical or non-technical, with an understanding of the intention of each PO and the Bloom's level to which each of these action verbs in the POs correlates to

Table No 1 Process for mapping the values for CO-PO Matrix

Type	POs	PO action	POs Blooms	COs Bloom's Level(s)
		Verbs	Levels	
	PO1	Apply	L3	• Theory Courses: L1 & L4
		Identify	L2	• Laboratory courses: L1 to L5
	PO2	Formulate	L6	• Mini Project and Major Project:
		Review	L2	L1 to L6
	PO3	Design	L3,L6	Thumb Rule for assigning
		Develop	L3,L6	mapping valueIf L1 Action Verbs of a CO
Technical	PO4	Analyze	L4	Correlates with any of PO
Skills		Interpret	L2,L3	then assign mapping strength
		Design	L6	as '1'
	PO5	Create	L6	• If L2 to L3 Action Verbs of a
		Select	L1,L2, L6	CO Correlates with any of PO
		Apply	L3	then assign mapping level as '2'
	PO6	Apply	L3	• If L4 to L5 Action Verbs of a
		Assess	L5	CO Correlates with any of PO
				then assign mapping level as
				'3'
Transferable Skills	PO7-12			

3. Assessment Process for CO Attainment (Theory Courses):

- Course Outcome is evaluated based on the performance of students in internal assessments, end semester examination of a course, course end seminar, one minute paper writing and feedback on course outcome.
- Course end seminar, one minute paper writing and feedback on course outcome are the indirect measurement tools and internal assessments, end semester examination of a course are the direct method for CO assessment.
- O In direct assessment method, internal assessment (mid-term examinations, weekly quizzes and assignments are used for theory courses, rubrics based evaluation is used for seminar and projects courses) contributes 40% to the total CO attainment. End term assessment contributes 60% to the total attainment of a CO as shown in the flowchart below.



3.1 Assessment Process for CO Attainment: Direct method

- Every mid-exam question, every quiz question and every assignment is mapped to a specific CO.
- o For practical courses, seminars and projects, rubrics should be mapped with every CO of that course.
- Thereafter, a CO wise cut-off value is taken based on the average marks scored by the students for that CO or a threshold mark such as 60% of the maximum marks allocated to that CO.
- The number of students with their marks in a CO under consideration, above the cutoff value is considered for the CO attainment.
- The documentation of the CO attainment level of the respective semester courses is presented in BoS meeting.

3.1.1 Sample calculation for CO1

o **In Mid semester exam**, if 10 students attempted for maximum 5 marks and out of which 7 students scored more than equal to threshold (i.e. 60% of 5 marks = 3 marks). Then % of students scoring >= internal threshold will be (7/10) * 100 = 70%.

- For quiz and assignment part, % of students scoring >= threshold in the above parts will be considered in same manner. Let i.e. 67.5% for quiz and 100% for assignment.
- Similarly, for end semester examination, as each question is mapped with the CO, the number % of students scoring >= threshold can be obtained. Let for CO1, if 10 students attempted for maximum 10 marks and out of which7 students scored more than equal to threshold (i.e. 60% of 10marks = 6 marks & above). Then % of students scoring >= internal threshold will be (7/10) * 100 = 70%.

% CO Attainment

 $= \frac{\textit{Number of students scored more than or equal to } 60\% \textit{ of Marks in CO}_{\underline{x}}}{\textit{Total Number of students}} \times 100$

Where $x=\{1 \text{ to } N\}$, N= number of course outcomes

3.1.2 Setting weightage for CO assessment (Direct method):

- 20% weightage is given to CO attainment based on mid semester examination
- 10% weightage is given to CO attainment based on online quiz.
- 10% weightage is given to CO attainment based on assignments
- 60% weightage is given to CO attainment based on end semester examination
- O Based on the attainment level and the weightage assigned to the assessment tools, the % direct attainment of CO1 by all four parts is

```
=.2*70%+.1*67.5%+.1*100%+.6*70%
=72.75%
```

Similarly, the attainment using direct assessment tools is computed for all other CO's.

3.1.3 Level of Attainment

- The % attainment is converted to level of attainments. The rubrics considered here are given below:
 - Attainment Level 1: 50% of students score more than 60% marks out of the maximum relevant marks.
 - Attainment Level 2: 60% of students score more than 60% marks out of the maximum relevant marks.
 - Attainment Level 3: 70% of students score more than 60% marks out of the maximum relevant marks
- o So that attainment 72.75% is considered as attainment of level 3.

3.2 Assessment Process for CO Attainment (Theory Course): Indirect Method

- o Course end seminar and one-minute paper writing is conducted as per the schedule mentioned prior in Time Table and the Institute Calendar.
- The evaluation team with class coordinator follow rubrics, which is set by the department for evaluation of course end seminar and marks are given to the students which are used for computation of CO attainments
- o Also, the course exit survey (CO Feedback) is taken from all students on each CO.
- The course end seminar and one-minute paper writing are given a weightage of 25% each and course end survey is given a weightage of 50%.

3.3 Overall CO Attainment:

- The Final CO attainment is calculated by combining the direct attainment and indirect attainment in a ratio of 80: 20 i.e
- o Overall Attainment of CO=80% Direct Attainment+20% Indirect Attainment.
- Let the attainment of CO1 with indirect measurement tool is 2.6 and with direct measurement tool is 3.0. then
- Overall Attainment of CO1=80% *3+20% *2.6=2.92
- 3.4 If the average attainment of a particular course for two consecutive years is the maximum attainment value (i.e. level 3), then for that particular course the current rubrics for attainment must be changed to analyze continuous improvement.

4. Assessment Process for CO Attainment (Laboratory Courses):

- o For practical subjects, there is continuous internal evaluation during the semester for 60 marks and 40 marks for end semester viva voce.
- o In internal evaluation, rubrics are used for each experiment and marks are given.
- o At the end of the semester, all average of the marks assigned to each rubric criteria are taken as the final marks.
- o Each rubric is mapped with the course outcomes of the laboratory course.
- The attainment is computed using the average marks and the number of students scoring >= threshold can be obtained.
- o % of CO attainment is obtained as
 - = [(number of students scoring >= threshold) /No of student attempted] *100
- o 80% weightage is given to the continuous evaluation and 20% is based on the viva for internal assessment.

5. Assessment Process for CO Attainment (Major Project):

- o Project batches are formed as per the instruction given by project coordinators.
- Synopsis will be submitted to the project coordinators for scrutinizing. Project Batches
 are allotted to the internal guides based on the specialization and competency skills
 of the faculties.
- Each internal guide will continuously monitor their students on a weekly basis to observe the progress of the work.
- The project guide along with project coordinator conduct 2(two) project reviews as per the rubrics, which is set by the Department.
- o The rubrics are mapped to CO and PO.
- o The Internal Assessment marks are used for used for computation of CO attainment.
- o External Project Viva voce is conducted by the panel of examiners.
- Based on the viva voce the marks are awarded to the students the attainment is computed,
- The overall CO attainment =50% internal assessment+50% external viva voce

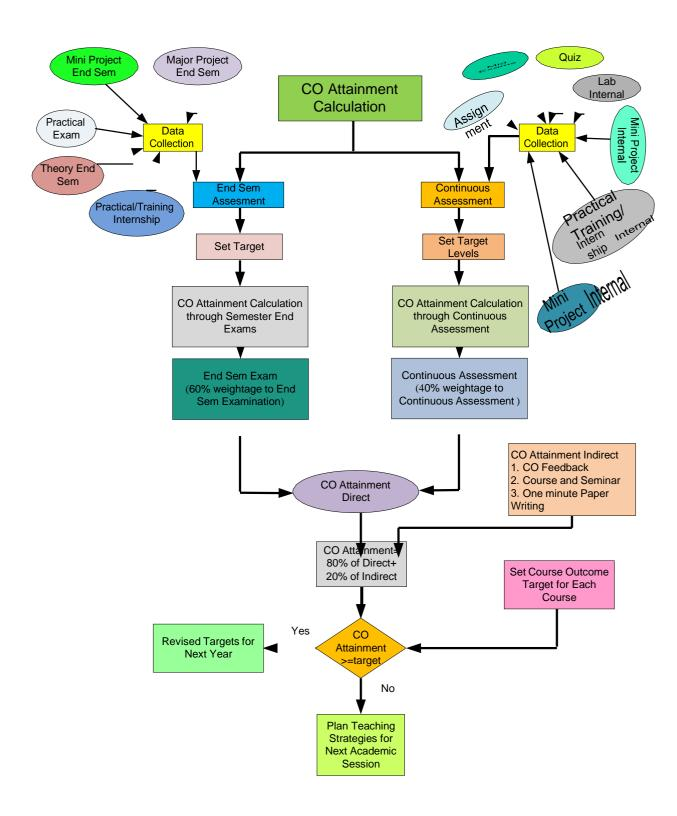


Figure 1 CO Attainment Calculation Process

6. PO Attainment

The process adopted for PO & PSO attainment is as shown in the flowchart below.

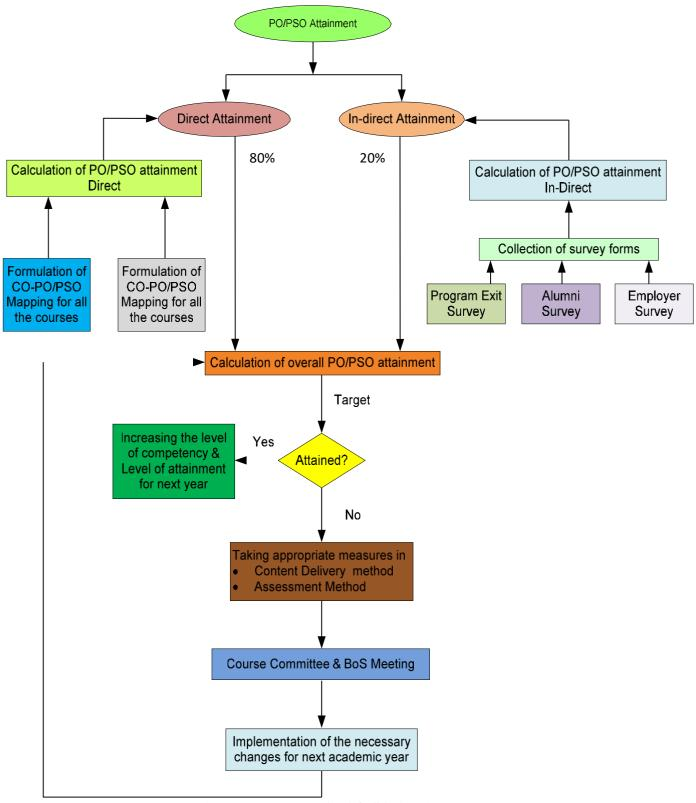


Figure 2. Process of PO/PSO Attainment

- o PO/PSO assessment is done by giving 80% weightage to direct assessment and 20% weightage to indirect assessment.
- O Direct assessment is based on CO attainment. At the end of the each programme, the PO/PSO assessment is done from the CO attainment of all curriculum components.
- o Similarly, the values of PSO attainment are also determined

6.1 Direct Method

- The course outcomes are translated to POs.
- The each PO attainment of corresponding to a particular course is determined from the attainment values obtained for each course outcome related to that PO and the CO-PO mapping values.
- o Initially, the attainment of each course outcome is determined using internal as well as external assessment.
- O Question papers include, short answers, short essay and long essay type.
- In addition, MCQs examinations (quizzes) are conducted on each unit test.
 Assignments are given for each CO and on some extension of syllabus.
- o In case of laboratory examination, experiment, viva voce, reports, etc., are the components.
- While setting a question paper, each question is framed based on the POs in order to attain them to a large extent.

6.2 Indirect method

- The indirect method done through surveys and interviews; it asks the stakeholders to reflect their views on student's learning.
- The institute assesses opinions or thoughts about graduate's knowledge or skills by different stakeholders.
- o Program exit survey and employer survey are given a weightage of 25% each and alumni survey is given a weightage of 50%.
- 7. For weakly supported POs find the gaps, write additional COs, improve content delivery, modify curriculum, change evaluation methods etc.
- 8. The sample calculation of PO attainment is given below:

Course outcome

CO-PO Mapping

		POI	PO2	РОЗ	PO4	PO5	PO6	PO7	PO8	PO9	P10	P11	P12	PSO1	PSO2
COI	2.76	3	3	3	-	-	-	-	1	1	1	2	-	2	-
CO2	2.2	3	3	-	2	-	2	2	2	1	1	2	1	-	-
CO3	2.8	3	3	-	-	-	_		1	1	1	-	-	-	
CO4	2.72	3	-	3	3	2	-		1	1	1	-	-	-	-
CO5	2.16	3	3	-	3	2		-	1	1	1	1	1	-	2
CO6	2.2	3	-	3	3	2	:-	-	1	2	1	1	-	-	-

Sample Calculation:

Attainment of PO1

 $=(3\times2.76+3\times2.2+3\times2.8+3\times2.72+3\times2.16+3\times2.2)/(3+3+3+3+3+3+3)$ =2.47

Attainment of PO5

 $=(2\times2.72+2\times2.16+2\times2.2)/(2+2+2)$ =2.36

ANNEXURE I (Sample: Curriculum-PO Mapping Matrix)

Annexure - I

ELECTRICAL ENGINEERING DEPARTMENT

S.N o.	Course Name	PO 1	PO 2	PO 3	PO 4	PO 5	PO 6	PO 7	PO 8	PO 9	PO1 0	PO1 1	PO1 2	PSO 1	PSO 2
1	EL301: Electrical Engineering Materials	X	X	X	X	X		X					X	X	
2	EL302: Measurement & Instrumentation	X	X	X	X	X	X		X	X	X	X	X	X	X

Annexure - II



BHARATI VIDYAPEETH

(Deemed to be University)
Pune, (India)

DEPARTMENT OF MANAGEMENT STUDIES (OFF CAMPUS), KHARGHAR, NAVI MUMBAI

COURSE REGISTER

DEPA	ARTMENT			
SUBJECT				
CLAS	SS			
SEMI	ESTER/YEAR			
		Faculty Details		
C No	Non	on of the Familia	Peri	od
S. No.	Nan	ne of the Faculty	From	То

COURSE REGISTER

Vision:

Social Transformation through Dynamic Education

Mission:

- To offer an academically rigorous, practice and research oriented, management and information technology education based on ethical values, ever-changing needs of the industry, profession and society in the national and international perspective.
- To provide a thought-provoking learning environment which fosters the understanding of technological developments, and encourage innovation and learning, inquisitiveness and interdisciplinary research.
- To promote practice of collaborations and work related learning experience which focuses on the application of knowledge and skills, hones entrepreneurial acumen and with concurrent relevance to the local and global perspective.
- To develop innovative pedagogy and promote extensive use of ICT for not only enriching the teaching-learning processes but also augmenting effective governance.
- To develop network and meet the expectations of various stakeholders like industry, other academic and research institutions, alumni, students, parents, local community and society at large.

Class T	ime Tabl	e -1		Dur	ation	 to	
MON							
TUE				工			
WED				LUNCI			
THU				L L			
FRI							
SAT							

INSTRUCTIONS

The faculty members are requested to keep the Attendance Register up-to-date always while observing the following points.

ATTE	NDANCE	
	Each 50 min. / I Hr. period is equal to one "Lecture Hour". Attendance should be taken at the beginning of each period.	
	Attendance should be taken in the classroom and in the Attendance Register of Head of the Department should verify the Attendance Registers every fortnight.	•
	The Principal should verify the Attendance Registers every month. The attendance of the student should be cancelled, if any student leaves the attendance.	ne class after taking
	Attendance of the students should be marked by cumulative numbers. The entries in the Attendance Registers should be done in the following way. Roll No., Name, Month, Date, Attendance /Absent mark	Pen / Ink Colours Blue / Black
	H.T. Nos.Average Marks, Total, Percentage & Remarks if anyRemarks of Principal / Head	Red Green
	The registers should always be kept ready for inspection by the University, Man Head of the Department.	agement, Principal or
	A brief description of the title of the subject module for each Lecture taken show end of the students list on each day.	uld be entered, at the
	Monthly record of Attendance to be calculated and entered in the Attendance	
	column on the last day of each month and it has to be submitted to the Princip Final record of Attendance to be calculated and entered in the Attendance is column along with the percentage and submitted within I day from the last date Principal.	Register in the given
UNIT	TEST	
	Marks for Class / Unit Test to be entered in the Attendance Register within 2 day the exaln and submitted to the Principal.	ys after conducting of
	Best Average of Unit Tests (as per University rules) to be calculated and entere Register within 2 days after conducting last Unit / Class Test and it has to Principal within 2 days / by the end of the month, whichever is earlier.	
ASSI	GNMENTS	
	Assignment marks to be entered in the Attendance Register within I week from the students and statement to be submitted to the Principal immediately.	ne date of submission
INDU	STRY/INSTITUTION INTERACTION	
	Grade / Marks for Industry /Institution Interaction to be entered in the Attendandays from the date of visit and the statement to be submitted to the Principal in	
STUD	ENT SEMINARS	
	Grade / Marks for Student Seminars to be entered in the Attendance Register v date of conducting seminar.	vithin 2 days from the
GUES	ST LECTURES	
•	Views of the students on Guest Lectures to be obtained within 2 days from the d and Grade / Marks to be given within 2 days after submitting the views and Attendance Register.	
ADJU	NCT COURSES	
	Grade / Marks for Adjunct Course to be entered in the Attendance Register with date of completion of adjunct course.	in one week from the

Groups for III, SS, GL, ASN to be divided at the starting of semester / year and to be intimated to the students. A separate file for each of the above items to be maintained containing groups and their marks, subject and allocation of the subject to each group.

COLLEGE:

ROLL NO	NAME OF THE STUDENT	Date & Month Sign, of Lecturer										
		No. of Cumulative H.T. Lectures No.	1	2	3	4	5	6	7	8	9	10
		TOPICS COVERED										

PROGRAM OBJECTIVES (POS)

Program Outcome (PO)	Description

COURSE OBJECTIVE DESCRIPTION

Course Outcome (CO)	Description

LESSON PLAN

luation Is			
Cognition			
Teaching Methodology			
Number			
Topic			
Session (hrs.)			

LESSON PLAN

luation Is			
Cognition			
Teaching Methodology			
Number			
Topic			
Session (hrs.)			

LESSON PLAN

luation Is			
Cognition			
Teaching Methodology			
Number			
Topic			
Session (hrs.)			

CO - PO Mapping

Mapping Cos with POs

CO Code	Po ₁	Po ₂	Po ₃	Po ₄	Po ₅

Evaluation

Internal + External Attendance

Total - 100%

Assessment Mapping

Parameter	Marks	Co ₁	Co ₂	Co3	Co ₄	Co ₅
		'			7	<u> </u>

Attendance Policy

For 95% - 100% = 10 Marks 90% - 94% = 9 marks 85% - 89% = 8 marks 80% - 84% = 7 marks

75% - 79% = 6 marks

NOTE: 0 Marks for attendance less than 75%

Text Book

Name of author	Publisher	Edition no.	Year
	Name of author	Name of author Publisher	Name of author Publisher Edition no.

Reference Books:

Name of author	Publisher	Edition no.	Year
	Name of author	Name of author Publisher	Name of author Publisher Edition no.

E-Books:

SYLLABUS

Paste a printed copy of Syllabus or write the syllabus in action for the year

"Social Transformation through Dynamic Education"
























Bharati Vidyapeeth (Deemed to be University), Pune (India)

Bharati Vidyapeeth Bhavan, Lal Bahadur Shastri Road, **Pune – 411 030. (INDIA)**

Email: bvuniversity@bharatividyapeeth.edu Phone Nos. 24331317, 24325701, 24325509, 24325510 Fax No. 24339121 24321910

